

# Cree® P4 LED Model # LP379TYL1-C0G Data Sheet

120-degree, 7.6 x 7.6 mm LED lamp in amber color with water-transparent lens and stopper

# **Applications**

- Advertising Signs
- Indicators
- Automotive Lighting

# Absolute Maximum Ratings $(T_A = 25^{\circ}C)$

| Items                       | Symbol          | Absolute Maximum Rating             | Unit                                   |
|-----------------------------|-----------------|-------------------------------------|--|
| Forward Current Note 2      | $I_{_{\rm F}}$  | 70                                  | mA                                     |
| Peak Forward Current Note 1 | I <sub>FP</sub> | 200                                 | mA                                     |
| Reverse Voltage             | $V_{_{\rm R}}$  | 5                                   | V                                      |
| Power Dissipation           | $P_{D}$         | 220                                 | mW                                     |
| Operation Temperature       | $T_{opr}$       | -40 ~ +100                          | °C                                     |
| Storage Temperature         | $T_{stg}$       | -40 ~ +100                          | °C                                     |
| Lead Soldering Temperature  | $T_{sol}$       | Max. 260°C fo<br>(3 mm from the bas | or 3 sec. max.<br>e of the epoxy bulb) |

#### **Notes:**

- 1. Pulse width  $\leq 0.1$  msec, duty  $\leq 1/10$ .
- 2. A heat sink is recommended if the device is operated at ambient temperatures higher than 25°C.

# Typical Electrical & Optical Characteristics ( $T_{\Delta} = 25^{\circ}C$ )

| Characteristics     | Symbol              | Condition             | Unit | Minimum | Typical | Maximum |
|---------------------|---------------------|-----------------------|------|---------|---------|---------|
| Forward Voltage     | $V_{F}$             | $I_F = 70 \text{ mA}$ | V    |         | 2.6     | 3.2     |
| Reverse Current     | $I_R$               | $V_R = 5 V$           | μΑ   |         |         | 100     |
| Dominant Wavelength | $\lambda_{_{ m D}}$ | $I_F = 70 \text{ mA}$ | nm   | 584     | 591     | 599     |
| Luminous Flux       | $\Phi_{V}$          | $I_F = 70 \text{ mA}$ | mlm  | 1500    | 2600    |         |
| 50% Power Angle     | 201/2               | $I_F = 70 \text{ mA}$ | deg  |         | 120     |         |




# Standard Bins for LP379TYL1-C0G ( $I_r = 70 \text{ mA}$ )

Lamps are sorted to luminous flux  $(\Phi_{_{V}})$ ,  $V_{_{F}}$  and dominant wavelength  $(\lambda_{_{D}})$  bins shown.

Orders for LP379TYL1-COG may be filled with any or all bins contained as below.

All luminous flux  $(\Phi_{V})$ ,  $V_{F}$  and dominant wavelength  $(\lambda_{D})$  values shown and specified are at  $I_{F} = 70$  mA.



| Rank          | F             | G             | Н             | J             |
|---------------|---------------|---------------|---------------|---------------|
| Luminous Flux | 1500-2400 mlm | 2000-3000 mlm | 2500-3600 mlm | 3000-4200 mlm |

#### Forward Voltage (V<sub>E</sub>)

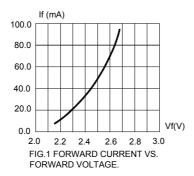
| David.  | .,        | \/F       | V6        | \/7       | 1/0       |
|---------|-----------|-----------|-----------|-----------|-----------|
| Rank    | V4        | V5        | V6        | V /       | V8        |
| Voltage | 2.2-2.4 V | 2.4-2.6 V | 2.6-2.8 V | 2.8-3.0 V | 3.0-3.2 V |

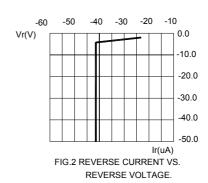
#### Important Notes:

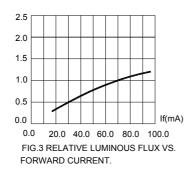
- 1. All ranks will be included per delivery; rank ratio will be based on the dice distribution.
- 2. No tolerance of measurement of luminous flux.
- 3. Tolerance of measurement of dominant wavelength is ±1 nm.
- 4. Tolerance of measurement of  $V_{\rm F}$  is  $\pm 0.05$  V.
- 5. Packaging methods are available for selection; please refer to the "Cree LED Lamp Packaging Standard" document.
- 6. Please refer to the "Cree LED Lamp Reliability Test Standards" document for reliability test conditions.
- 7. Please refer to the "Cree LED Lamp Soldering & Handling" document for information about how to use this LED product safely.

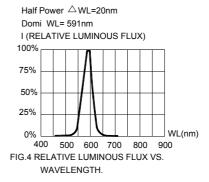


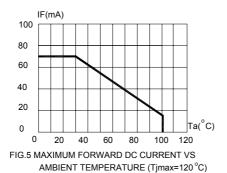
## **Graphs**

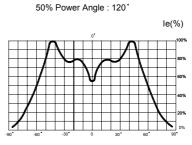












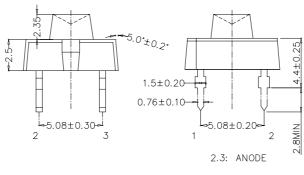


### **Mechanical Dimensions**

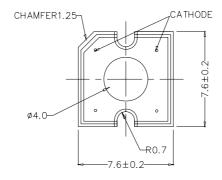
All dimensions are in mm. Tolerance is ±0.25 mm unless otherwise noted.

An epoxy meniscus may extend about 1.5 mm down the leads.

Burr around bottom of epoxy may be 0.5 mm max.



1.4: CATHODE



# Notes

#### RoHS Compliance

The levels of environmentally sensitive, persistent biologically toxic (PBT), persistent organic pollutants (POP), or otherwise restricted materials in this product are below the maximum concentration values (also referred to as the threshold limits) permitted for such substances, or are used in an exempted application, in accordance with EU Directive 2002/95/EC on the restriction of the use of certain hazardous substances in electrical and electronic equipment (RoHS), as amended through April 21, 2006.

#### Vision Advisory Claim

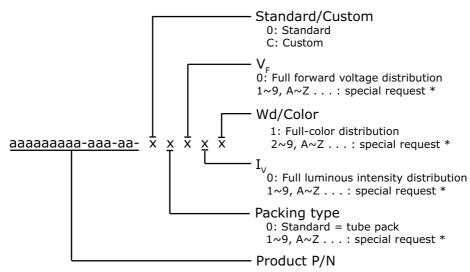
Users should be cautioned not to stare at the light of this LED product. The bright light can damage the eye.



# **Kit Number System**

Cree LED lamps are tested and sorted into performance bins. A bin is specified by ranges of color, forward voltage, and brightness. Sorted LEDs are packaged for shipping in various convenient options. Please refer to the "Cree LED Lamp Packaging Standard" document for more information about shipping and packaging options.

Cree LEDs are sold by order codes in combinations of bins called kits. Order codes are configured in the following manner:



<sup>\*</sup> Contact your Cree sales representative for ordering information.

### **Standard Available Kits\***

| Kit Number          | Description                               |
|---------------------|---|
| LP379TYL1-C0G-00001 | P4 120 Amber 591nm, FULL RANK, Tube Pack  |
| LP379TYL1-C0G-00011 | P4 120 Amber 591nm, H or above, Tube Pack |

<sup>\*</sup> Please contact your Cree representative about the availability of non-standard kits.